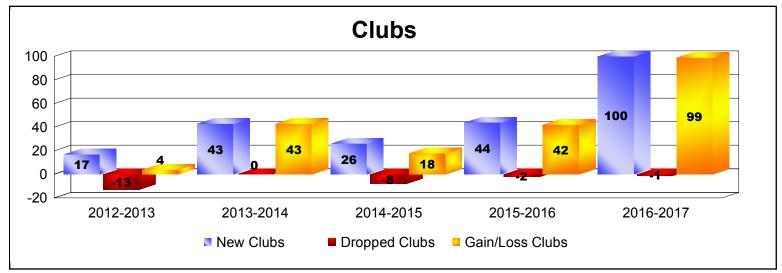
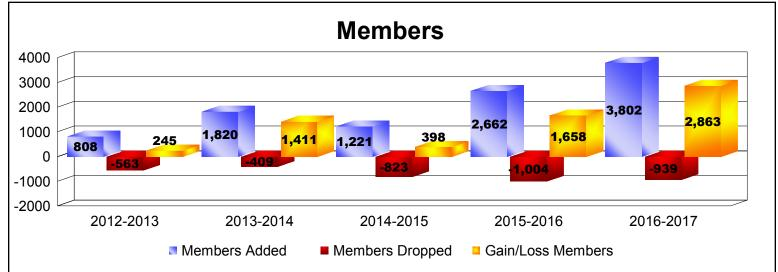
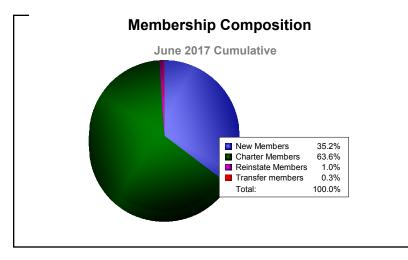
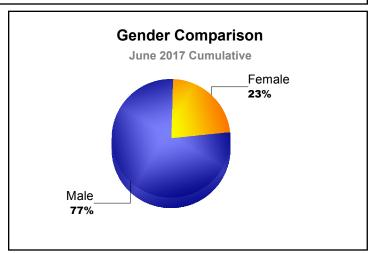
District 325B1 As of June 2017 Cumulative

Year	New Clubs	Dropped Clubs	Gain/ Loss Clubs	New Members	Charter Members	Reinstate Members	Transfer Members	Total Member Added	Total Members Dropped	Gain/ Loss Members
2012-2013	17	-13	4	337	452	15	4	808	-563	245
2013-2014	43	0	43	746	1056	18	0	1820	-409	1411
2014-2015	26	-8	18	481	699	29	12	1221	-823	398
2015-2016	44	-2	42	1280	1320	52	10	2662	-1004	1658
2016-2017	100	-1	99	1337	2418	37	10	3802	-939	2863
Average	46	-5	41	836	1189	30	7	2063	-748	1315









MBR0065 Page 1 of 1 7/21/2017 12:51:30PM